# Diversity, Abundance and Distribution of Birds In and Around Kakum National Park in Respect to Habitat Type

Mustapha Sumaila<sup>1</sup>, James Agyei-Ohemeng<sup>1\*</sup>, Obour Richard<sup>1</sup>, Asamoah Francis Boafo<sup>1</sup>, Apraku William<sup>2</sup>

<sup>1</sup> University of Energy and Natural Resources, Department of Ecotourism, Sunyani, Ghana <sup>2</sup> Ashanti African Tours, Jukwa, Ghana Email: james.agyei-ohemeng@uenr.edu.gh

Abstract. Point count method was used to collect data on bird diversity, abundance and distribution in two habitats. 456 individual birds, from 60 families and 151 species were identified. The study indicated a significant difference in birds' abundance and species richness between the habitats. There was no significant difference between habitats and the feeding guild. The Mann Whitney U-test applied to test the difference in bird abundance between habitat types indicated that the number of birds in the Off-Reserve differed significantly from the On-Reserve as p < 0.05 (U= 3578, p= 0.0001). whereas Shannon-Wiener diversity index (H') used to determine species diversity index was 3.950 and evenness of 0.927. Sørensen's similarity, indicated that diversity of birds between the two habitat were not significant (t= 0.099, df= 1 and P= 0.933 at  $\alpha$ = 0.05). There was no significant difference in diversity between the On-Reserve and the Off-Reserve bird composition.

Keywords: point count method, off-reserve, on-reserve, settlement, livelihood, Kakum

#### 1 Introduction

#### 1.1 General Introduction

Ecotourism is often referred to as the lower impact form of tourism that takes local environment and people into consideration. The International Ecotourism Society defines ecotourism as "responsible travel to natural areas that conserves the environment, sustain the well-being of local people, and involves interpretation and education". For many countries ecotourism is not simply a marginal activity to finance protection of the environment, but major industry of the national economy. As people have become more educated and environmentally conscious in recent decades, the popularity of ecotourism has also risen [1].

Ideally, ecotourism creates a local incentive for conserving natural areas by generating income through operations that are sustainable, low-impact (environmental and social), low-investment, and locally owned [2]; [3]. Unfortunately, this ideal is rarely reached, in part due to what may be an inherent paradox: ecotourism aims to combine market-driven consumption of goods and services with sustainability [2]. In some cases, ecotourism actually creates new financial incentives for encroachment of natural areas through land speculation. In addition to that, the exclusion of local people from most of the benefits, leakage of profits out of the area, disturbance of wildlife, pollution, and even the outright habitat destruction that many 'ecotourism' operations cause [4]; [5], and it is easy to see why some consider ecotourism as another environmentally-destructive marketing device [6]; [3].

True ecotourism is preferable to alternative forms of economic development, such as logging, mining, or agriculture, because properly conducted ecotourism has the potential to protect natural areas and benefit local people at the same time [7]; [3].

One of the most promising activities of ecotourism which is being practice almost everywhere, as long as there is presence of avian wildlife, is Bird Watching. "Is the activity of observing birds either by naked eye or with the aid of vision enhancing equipment like binoculars and telescope for recreational purposes" [8]. Bird watching often involve a significant auditory component, as many bird species are more easily detected and identified by ear than the eye. The term "bird watching" appeared for the first time as the title of a book "Bird Watching" by Edmund Selous in 1901. Most birdwatchers pursue this

activity for recreational or social reasons, unlike ornithologist, who engage in this study of birds using formal scientific methods. However, birdwatching is a recreational activity, and also being closely linked with conservation and preservation and often conveys a strong ethical and education component [7]. Since birders are highly motivated individuals, they sometimes travel and spend a considerable amount of money on bird watching. [8].

Thus, within the last 20 years, tourism operators have begun to understand and plan for bird watching, which has evolved the activity into a tourism niche [9]. [10] illustrated that bird-watching had a much greater following in the United States than previously thought. [10] illustrated again that bird-watching is planned and organized activity much like other forms of tourism. Moreover, [11] and [12] conducted a study and illustrated the positive economic impact that birding produced, the activity quickly gained recognition as a tourism niche.

Birdwatchers are one of the best sources of ecotourism income since they form the largest single group of Eco tourists, who are educated, have higher awareness of conservation issues and have above average incomes [13]. Because of the zeal of many birdwatchers and the resources these people are willing to invest in this activity, birdwatching is becoming the most rapidly growing and most environmentally conscious segment of ecotourism and provides economic hope for many threatened natural areas around the world [13]; [3].

According to [10], 300,000 American birdwatchers can be considered committed. These committed birdwatchers form the core group of international birding trip participants. Based on the 1994 American Birding Association membership survey [8], 49% of committed birdwatchers travel out of the country for birdwatching. Of those, 32% have taken part in an organized bird tour. There are at least 127 companies that offer birdwatching tours worldwide (see, for example, Birding.com 2001), and considering that the average trip to a less developed country [8] from one of the largest six birding companies (over 150 birding tours per year) has 12 participants and costs over US\$ 4000 per person, the financial impact of international birdwatching can be substantial.

There are about 760 bird species in Ghana, classified into forest, savannah or terrestrial and water birds. Enquiries have revealed that though most of the forest and savannah birds are indigenous, yet they are not endemic to Ghana. There is also still uncertainty as to whether all the various species of birds found in the West African sub-region as well as Ghana truly belong to these places [3]. Birds are very visible and integral part of the ecosystem occupies many trophic levels in a food chain ranging from consumers to predators. Since early works by [14] and [15] concerning habitat selection in birds, much research has led to the conclusion that configuration of vegetation is of prime importance [16]. [7] summarized the present viewpoint by stating that vegetation structure is ecologically important to birds in many ways, such as providing display perches, shelter and nest sites, and suitable foraging areas. This in turn may lead to many beneficial results; including increased number of offspring produced and decreased competition among species [17].

Furthermore, they do add enjoyment to our lives because of their distinctive colors, showy display also distinctive songs and calls. Conserving and managing birds will therefore result in wise use of some of the most sensitive, fragile and ecologically rich habitats in the world [7]. Birdwatching is the most promising branch of ecotourism because birdwatchers comprise a large and increasing pool of educated and wealthy individuals who desire to observe birds in their native habitats and whose activities have relatively low environmental impact, [2]. Among various kinds of ecotourism, birdwatching has the highest potential to contribute to local communities, educate locals about the value of biodiversity, and create local and national incentives for successful protection and preservation of natural areas [8]. The governments of less-developed nations, local and international NGOs, and birdwatching companies should give priority to birdwatching promotion and education. These organizations should also strive to increase the contribution of birdwatching to rural communities and local grass-root organizations since birdwatching has a significant potential to generate income through the protection and promotion of natural areas.

Human activities that affects birds and their habitats are pervasive and increasing. Effects of these activities are manifested at all ecological scales, from short-term changes in the behavior of an individual animal through local extirpations and global extinctions [18]; [19]. Consequently, understanding the effects of humans on birds and their population, as well as devising strategies to ameliorate these effects, is an increasing challenge for resource managers. Virtually all human activities can affect birds' populations either positively or negatively. Those activities that are likely to have adverse effects can be

divided into those that function primarily by altering the physical environment in a relatively permanent way and those that cause change to an animal's behavior. Activities that alter the physical environment change the amount of habitat for a species. Examples include activities that directly alter the structure and composition of the landscape, such as agroforestry, agriculture, livestock grazing, settlement, open land and unregulated off-road vehicle use. In general, these are land use practices that alter the trajectory of ecological succession, including changing the dominate plant communities and the abiotic features of the area.

The Study on diversity, distribution and abundance of birds with respect to different habitat types is important since it will provide a better understanding on the birds diversity, distribution and abundance within natural and human occupied habitats, also to create more awareness on the positive impacts birds have on the environment, serves as the leverage for other researchers to work more on birds in relation to the seasons we have in Ghana, and finally a platform for promoting bird watching in the country.

#### 1.2 Problem Statement

Kakum National Park is among the 7 national park managed by the Wildlife Division under the Forestry Commission of Ghana. The mandate of the division is to conserve wildlife in Ghana in general and manage wildlife protected areas in particular within representative ecological zones of the country. Kakum National is the most visited National park in Ghana. Facilities and recreational activities such as: Bird Watching, Children's Park, Camping, Hiking, and the Canopy Walkway have been the main reasons why tourist visit the park. Out of the 760 species of birds found in Ghana, Kakum alone possesses 266 species including eight species of global conservation concern, therefore this makes Kakum an important bird area recognized by the Bird Life International. Birds play some important roles in the ecosystem, they are bio indicator of healthy ecosystem, insectivores' species and raptors regulate disease vectors, scavenger birds, biomass cycling, and seed dispersal.

However, increase in global demand for food in recent decades, alongside increasing human population, agricultural development and certain factors has transformed vast areas into homogeneous agricultural land to enhance productivity, this has disproportionally affected the availability of some species of birds.

As a result, this study has come up with a comprehensive information on bird abundance that covers the entire landscape from settlement areas, farmlands to the natural forests. Information on the avifauna of the Kakum landscape will help to fill in the gaps and update the already existing information on birds in Kakum, highlight the factors affecting bird's abundance, help reaching sound decision on matters pertaining to conservation of biological diversity of the area Kakum Conservation Area (KCA).

### 1.3 Significance

Birds have enormous positive effects on the environment. Birds have influence on the economy of a nation, on the environment, social and the cultural life of the surrounding settlement such as: serving as a link between bird diversity and local income, education and employment of local guides, contribution to ornithological knowledge and generate fund for the government to assist community in their challenges through bird watching income [3].

This study will provide suggestions to help reduce the anthropogenic activities that has caused degradation of bird habitat, and also help promote bird watching in Kakum National Park. Results in this study will enhance our understanding of birds and their vital ecological importance in the ecosystem, help achieve conservation goals, tourism promotion and rural livelihoods. Moreover, the results of the study will provide a broad overview of bird's diversity and distribution in relation with habitat features, and also increase income generated by the park, it will help improve conservational policies for biodiversity. Perhaps, it will also form the basis for future researchers who wish to work on birds and also be a valuable source of information to Kakum National Park, Tourism Industry, Ghana Tourism Authority and even outsiders who wants to know more about birds in Kakum National Park.

#### 1.4 Objectives

The main objective of the project is to conduct birds survey in Kakum Conservation Area and its catchment areas.

The specific objectives are to:

- To identify bird species diversity in an undisturbed and disturbed areas around Kakum National Park.
- To compare birds' species composition and distribution in the two habitat types.
- To identify the effects of anthropogenic activities in the habitat types on bird abundance.

### 2 Study Area

### 2.1 Description of the Study Area

Kakum Conservation Area consist of a National Park and a Resource Reserve. Kakum National Park and Assin Attandanso Game Production Reserve lie in the Upper Guinea forest zone in southern Ghana [3]. Together they comprise a 360 km² of moist evergreen forest and also seasonal dry semi-deciduous forest, it receives an annual rainfall of 1,380mm [3]. Kakum National Park is located in the Twifo-Hemang-Lower Denkyira District in the Central Region of Ghana. It is located just 33 kilometers from Cape Coast in the Central Region of Ghana. It lies within longitude 1 5" East and 1 2" West and on latitude 5 39" North and 5 20" South. A study by [3] revealed that Kakum National Park has more than five rivers and the main river is being called Kakum River which supplies fresh water to Cape Coast Metropolis and 133 other towns, communities and villages. The river was named after the cry of a Mona monkey (Cercopithicos mona) "Kiakum" Kiakum".

The Kakum Forest, was named after Kakum River whose headwaters lie within the park's boundaries, was originally set aside as a forest reserve in 1925. Although there is a disagreement as to the exact date of their demarcation, they have been 'reserved' since the 1930s [20]. Logging, which began in the 1930s, was intensified in the 1950s and continued until 1989 when the Central Region Administration suspended all logging. These two forest reserves are now managed as Kakum Conservation Area by the Wildlife Division of the Forestry Commission. The Kakum Conservation Area was legally gazette as a National Park and Resource Reserve in 1992 under the Wildlife Reserves Regulations (LI 1525) under the administrative Jurisdiction of the Wildlife Department. The park was officially opened to the general public in 1994 [3]. The park is surrounded by fifty-two (52) fringe communities and 400 hamlets.

Recreational activities that can be undertaken in the park include; nature walk, bird watching, camp site and tree house, canopy walkway and butterfly watching. It is inhabited by a diverse plant and animal species. It serves as a home for more than five different kinds of globally endangered species of mammals which include forest Elephants, (Loxodonta africana) Bongo, (Tragelaphus eurycerus) Diana Monkey, (Cercopithecus diana) Black and White Colobus Monkey (Colobus guereza) and Yellow Buck Duiker, (Cephalophus silvicultor) [9].

It serves as a habitat for over 266 different species of birds and over 100 species of mammals, reptiles, amphibians and 600 different species of butterflies. One of the butterfly species found in Kakum is (Diopetes kakumi) which was originally discovered in the conservation area. The uniqueness of this park lies in the fact that it was established at the initiative of the local people and not by the State Department of Wildlife who are responsible for wildlife preservation in Ghana [3]. It is also the only park in Africa with a canopy walkway, which is 350 meters (1,150 ft.) long and connects seven tree tops which provide access to the forest. The canopy walkway was designed by Dr. Illar Muul a Canadian ecologist and was constructed by two Canadians namely; Tom Ainsworth and John Keelson and was assisted by six Ghanaians who were also expert in tree climbing. The construction took place in the year 1994 and took six months before it completion. The maximum weight the walkway can take is eight tons (8 tons), which is equivalent to eight thousand kilogram (8000kg), this weight is said to be the weight of two forest elephant.

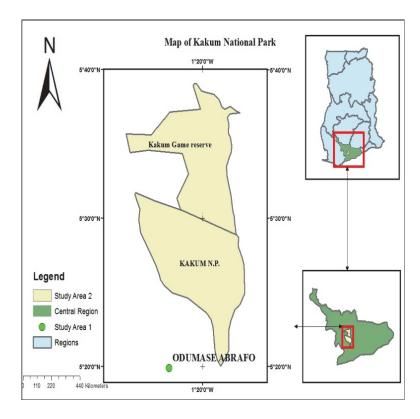


Figure 1. Map of the study area

#### 2.2 Method

The study was conducted in Kakum National Park in the Central Region of Ghana between March to May, 2018 using Point count method in both Undisturbed area (Natural forest) and Disturbed area (Farmlands and Settlement) [21].

Opportunistic observations were made along the points to establish any form of disturbance present. The form of the disturbance was placed into two categories; vegetation clearing and invasive plants. Vegetation clearing involved activities such as, vegetation cutting, vegetation burning, cultivation, settlement and livestock grazing. On the other hand, bird watching on the canopy walkway and visitor's presence were also seen as disturbances to birds found in the natural forest. Therefore, a forest area was defined as an area with a high density of trees more than 50% and close canopy characterized by over stores layers (shrub layer, herb layer and above layer); and a woodland as an area of low density trees with open canopy of 20%. The point count method is most suitable method for counting birds in such uneven terrain (steepness), and dense undergrowth in which detection of birds using other techniques may be difficult [21].

### 2.3 Data Collection

Using point count method to monitor bird population in On-reserve and Off-reserve, the field work was carried out in the morning between 6:00 am to 10:00 am (most birds are active at that time) for five (5) stations at regular interval of thirty (30) minutes each, upon reaching a point, 1-2 minutes were provided for the birds to settle in case of any disturbances, for a total distance of 350 meters long, to avoid double counting on an individual at each station, stations were at least 70 meters away from one another, birds were counted and recorded by observation and vocalization within 15 m radius.

Play back call technique involve playing recorded sounds of the target bird species. It's mainly used to elicit response from secretive birds which on hearing the calls will call back or move in search of the other bird. Flying birds were excluded in both sites because, their particular locations were difficult to determine. Date, bird species, number, were recorded. Birds were identified to the species level, feeding

guild of identified species and their taxonomic groups were properly categorized based on Helm field guide by [22], field binoculars (Nikon  $10 \times 42$ ) was used to assist in the observation and identification of the bird species. The Garmin GPS device was used to take the coordinate and location of the stations. This study was limited to diurnal birds only due to lack of special equipment to detect nocturnal birds.

### 2.4 Data Analysis

Relative abundance: 
$$=\frac{ni}{N} \times 100$$

where, ni= the number of individuals in the i<sup>th</sup> species,

N= total number of individual of species recorded during the survey.

Population Density = 
$$\frac{Number\ of\ bird}{total\ distance(m)}$$

The diversity of birds' recorded was calculated using Shannon-Wiener diversity index (H)

The Shannon Index is given by the following formula,

Shannon index (H) = 
$$-\Sigma$$
 Pi (InPi) (1)

where;

Pi = the relative abundance of each species, calculated as the proportion of individuals of a given species to the total number of individuals in the community.  $\frac{ni}{N}$ 

The value of the index ranges from 1.5 (low species richness) to 5.0 (high species and richness). [21]. Species evenness was evaluated using Evenness Index (E) as follows:  $E = \frac{H}{Hmax}$ , where E = EvennessIndex, H = Shannon-Wiener diversity index and Hmax = InS-natural logarithm of the total number of

Sørensen similarity index (S) was used to measure species similarity of habitat types. It is designed to equal to 1 in case of complete similarity between two habitats and 0 if species of two habitat types are ssimilar Sørensen similarity index (S) was computed as:  $S = \frac{2C}{(A+B)}$ dissimilar

$$S = \frac{2C}{(A+B)} \tag{2}$$

where: A and B are number of species in habitat A and B, C is the number of species common to both habitats A and B. Difference in bird abundance between habitats types was tested using the Mann Whitney U-test whereby habitats were treated as an independent variable and abundance as a dependent variable [9].

#### 3 Results

#### 3.1 Abundance

During the study a total of 456 bird were recorded, 218 individuals, consisting of 28 families and 80 species were recorded in the undisturbed area and 238 individuals, consisting of 32 families and 71 species were recorded in the disturbed area (Appendix). Nine (9) species occurred in both habitats: Little greenbul (Andropadus virens), Common bulbul (Pycnonotus barbatus), Olive sunbird (Cyanomitra olivacea), Green crombec (Sylvietta virens) African harrier hawk (Polyboroides typus), Red-rumped thinkerbird (Pogoniulus atroflavus), Speckled thinkerbird (Pogoniulus scolopaceus), African pied hornbill (Tockus fasciatus), Tambourine dove (Turtur tympanistria). When the Mann-Whitney U-test was used to evaluate the differences of the abundance and the species richness of birds between the variance of all the species population, it was found that the number of birds in the Off-Reserve differed significantly from the On-Reserve as p < 0.05 (U= 3578, p=0.0001). This rejects the hypothesis that the abundance of birds' species at different sites is the same.

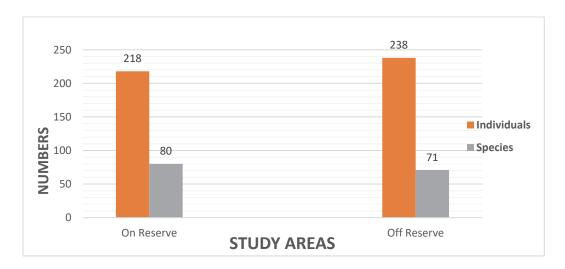


Figure 2. Abundance of birds in both sites

Table 1. Bird density in the study area

Study Area	Density (birds/m <sup>2</sup> )	Size	Proportion (%)	Standard Error
On-Reserve	0.6	218	48	10.5
Off-Reserve	0.7	238	52	8.4

The most abundance species in the On-Reserve was the Western beared greenbul (Criniger barbatus) (RA% = 11.01), Icterine greenbul (*Phyllastrephus icterinus*) (RA% = 4.13), Common bulbul (*Pycnonotus barbatus*) (RA% = 3.67), African green pigeon (Treron *calvus*) (RA% = 3.66), Tiny sunbird (*Cinnyris minullus*) (RA% = 3.21), Rufous-crowned eremomela (Eremomela *badiceps*) (RA% = 2.70), Swamp palm bulbul (*Thescelocichla leucopleura*) (RA% = 2.29), Naked-faced barbet (*Gymnobucco calvus*) (RA% = 2.29).

The following species were abundant in the Off-Reserve Village weaver (*Ploceus cucullatus*) (RA% = 8.40), Common bulbul (*Pycnonotus barbatus*) (RA% = 5.04), Lesser-striped swallow (*Cercropis abyssinica*) (RA% = 5.04), Little swift (*Apus affinis*) (RA% = 4.20), African pied crow (*Corvus albus*) (RA% = 3.36), Black and white manikins (*Spermestes bicolor*) (RA% = 2.94), Bronze manikin (*Spermestes cucullatus*) (RA% = 2.52). (RA= Relative Abundance).

### 3.2 Diversity of Birds in Their Families

The most abundant family in the undisturbed area is the "Pycnonotidae", followed by "Nectariniidae", "Estrildidae", "Capitonidae" and "Columbidae", these families were relatively abundant in the natural forest, whereas the "Platystriridae", "Indicataridae", "Glaredidae", "Psitadidae", and "Coraciidae" had the lowest abundant together with least number of species. The families "Nectariniidae", "Pycnonotidae", and "Capitonidae", had the highest number of species and are considered the most diverse families.

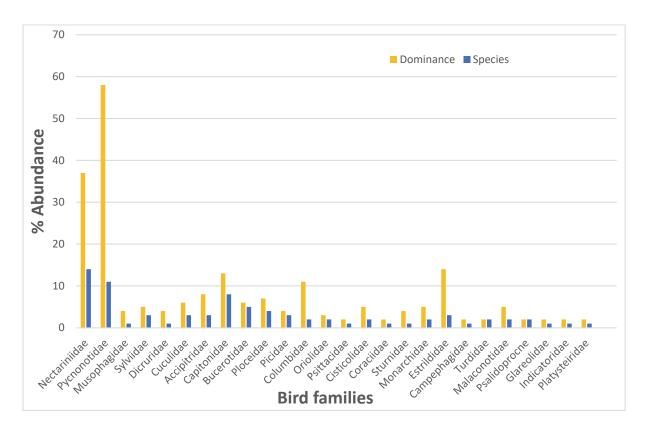


Figure 3. Relative abundance of birds' families found in the undisturbed area

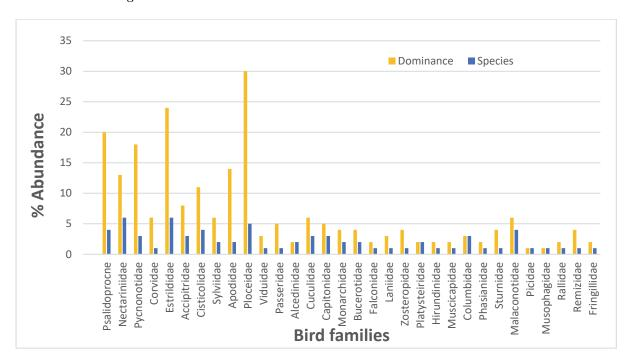


Figure 4. Relative Abundance of birds' families found in the disturbed area

In the disturbed area the most abundant families are the "Ploceididae", "Estrildidae", and "Psalidoprocne", "Pycnonotidae", "Apodidae", "Nectariniidae", "Cisticolidae" whereas the following families had the least abundant and species numbers in the area; "Picidae", "Musophagidae",

"Platysteiridae". The families, Estrildidae", "Nectariniidae", and "Ploceididae", had the highest number of species and are considered the most diverse families.

### 3.3 Feeding Guild Categories

A feeding guild is a group of species that exploits similar food resources in a habitat, and its characterization is usually based on the type of food being consumed, which in turn determines the feeding behavior of the availability of food resources. Foraging guild can be useful way to compare changes between species rich communities because their functional organization can be investigated even if no species are shared [7]. The foraging behavior of birds' species based on the Point count method were grouped into seven (7) trophic structures to determine the feeding behaviors of different bird species and the food resources of the areas. Surprisingly, there was no significant difference in their feeding guild among the bird species (t= 0.167, df= 6, and P=0.878 at  $\alpha=0.05$ ).

### 3.3.1 Feeding guild in the On-Reserve (undisturbed area)

The results show that, the Frugivore/Insectivore (34.4%), Nectarivore/Insectivore (20.6%), Insectivore (20.2%) and Frugivore (13.8%) were the abundant feeding guild, Granivore/Insectivores (7.8%), Omnivores (1.4%), Carnivores (1.8%) which comprise of raptors were the rarest feeding guild in the area.

### 3.3.2 Feeding guild in the Off-Reserve (disturbed area)

The results show that, the Frugivore/Insectivores (35.5%), Granivore/Insectivores (35.1%), Insectivore (11.3%) were the abundant feeding guild in the area, Nectarivore/ Insectivores (7.4%), Carnivores (5.6%), Frugivore (3.5%) and the Omnivores (1.7%) were the less abundant feeding guild in the disturbed area.

### 3.4 Diversity and Evenness

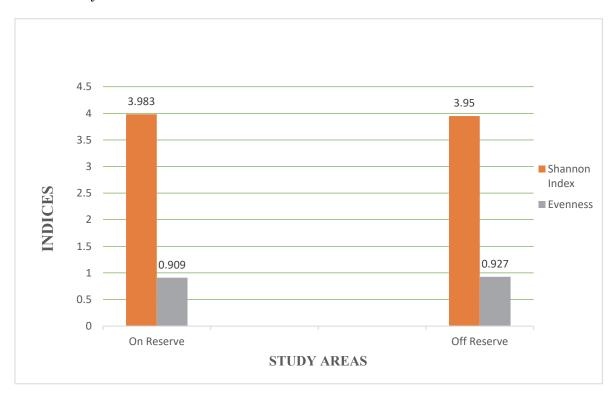


Figure 5. The species diversity and evenness of birds at both sites

The Shannon-Weiner diversity index of bird species surveyed in the undisturbed area was 3.983 and evenness of 0.909 (at a confidence limit of 95%) and in the disturbed area, Shannon index was 3.950 and

evenness of 0.927 (at a confidence limit of 95%), this has been graphically shown in the diagram below. Diversity t-test was conducted to test the hypothesis that diversity of bird within any two habitat types are the same or not. Results indicated that diversity of birds between the two habitat are with no significant difference, that is, they are the same (t= 0.099, df= 1 and P= 0.933 at  $\alpha$ = 0.05). This shows that there was not much difference in diversity between the On-Reserve and the Off-Reserve bird species. It also shows that almost the same number of species were restricted to both habitats. It was observed that 80 species were recorded in the On-Reserve and 71 species were also recorded in the Off-Reserve, species richness was therefore higher in the On-Reserve than the Off-Reserve.

Sorensen similarity index of bird species was calculated to support the hypotheses that bird species are the same or not in both sites, similarity between the sites was 0.12, the results showed that the similarities between bird species in the sites was relatively low ('1' complete similarity; '0' complete dissimilarity) and this may be due to the fact that these habitats are not closer to each other.

#### 3.5 Distribution

The study recorded 456 individual birds, from 60 families and 151 species, distributed within the two habitats (On-Reserve and Off-Reserve) (Appendix). One of the most important biological barriers is the non-availability of food [7]. Many animal species have limited distributions that are associated with the distribution of plants or other animals on which they feed [7]. Species with very narrow food preferences (stenophagus species) are much more likely to be limited in their distribution by their food than are species with very broad food preferences (euryphagus species).

For example, seed eaters (Rock pigeons) will have wider distributional ranges than the fruit eaters (Green pigeons). Similarly flesh/carrion eaters (Birds of prey) have wider ranges compare to the fish eaters (e.g. Osprey). Omnivorous (e.g. generally are cosmopolitan in distribution and are found almost everywhere. Among the 60 families surveyed, Netariniidae (Sunbirds), Cuculidae (Coucal), Accipitridae (Flesh Consumers), and Ploceidae (Weavers) were relatively well distributed across the two habitat than the rest. (Appendix)

### 4 Discussion

The results, (Figure 2) indicated that there was a higher bird abundance and densities in areas with highly induced human activities and decreased towards woodland and in forest areas. These results concur with the findings by [23] and [24] who concluded that human-disturbed areas provide heterogeneous habitats which attract human tolerant bird species. Higher abundance per species count and density in the Off-Reserve could have had been contributed by few species that can coexist with humans such as Bronze Manikins (Spermestes cucullatus), Common Bulbul (Pycnonotus barbatus) and House Sparrow (Passer domesticus). Other studies elsewhere in human settlements [25]; [26] also found similar result and concluded that higher abundance in the settlement were triggered by habitat heterogeneity such as buildings, trees and gardens created by man.

It was observed that farmlands had the higher abundance of birds, this could be associated with the greater openness in the habitat which supports plants that provides food and cover for different bird species [7]; [26]; [27]. On-Reserve (Forest) habitat had a lower individuals recorded, the least number could be due to forest degradation which affect forest birds and could also be triggered by the temporal and spatial movements of bird species following specific species requirement such as nesting sites and breeding site for them to survive [28]. Decreased cover for escape from enemies and shelter, food supply and breeding sites increases competition within and between species hence the decrease in number can be reflected. The understory vegetation beneath plantations such as cocoa, rubber and oil palm by several authors in fact promote bird richness and abundance. This was supported by this study where bird abundance in Off-Reserve habitat was found to be higher than the On-Reserve habitat. The understory could be providing food source, refuge and breeding sites for birds and other species. In spite of the fact that plant species abundance and structure was greatest in the natural forest bird abundance was lower compared to farmland. This habitat had most species restricted to it because of farming activities. The understory of these plantation is suggested as a significance source of food and shelter for species thus promoting biodiversity in these areas [29]; [30]. Conservation on farmlands/plantations is

therefore necessary since that is where most birds are also found. Rare species in all habitat should be conserved since its extinction from the study area will also led to extinction of some bird species from the area. [31].

Virtually all human activities can affect wildlife populations either positively or negatively. Those activities that are likely to have adverse effects can be divided into those that function primarily by altering the physical environment in a relatively permanent way and those that cause changes to an animal's behavior. Activities that alter the physical environment change the amount or the suitability of habitat for a species. Widespread and large-scale examples include activities that directly alter the structure and composition of the landscape, such agriculture, forestry, livestock grazing, and unregulated off-road vehicle use. (Plates)

The forms of vegetation disturbance identified at the disturbed area during the study were; vegetation clearing and invasion by terrestrial plants. Vegetation clearing was the most common form of disturbance in the area.

Vegetation clearing was mainly done through burning of vegetation, cutting of trees, livestock grazing and cultivation in the area. Vegetation burning was one of most common forms of vegetation clearing observed throughout the study period and it occurred in patches in parts of the reserve. Besides vegetation burning, vegetation cutting was also a common form of vegetation disturbance in the reserve. Several patches of cut vegetation were observed in different parts of the reserve. (Plates 1 & 2)

Vegetation was cleared in a part of the reserve to create room for cultivation and plantation which was mainly carried out along the edges of the reserve. The main crops planted were, cassava, palm trees and maize. Some of the plantation practice at the place are Rubber plantation, Cocoa plantation and Palm oil plantation. (Plate 5)

Vegetation clearing through livestock grazing was also common in the disturbed area. A total of 40 sheep could be seen grazing along the edges of the area, where the ground was dry and firm during the period of December, 2017 to May 2018. These animals seemed to forage closer to the edge of the area during the dry season than the wet season. Livestock grazing resulted into trampling and removal of vegetation, thereby slowing down regeneration. Large concentration of grazing animals poses harmful effects on plants due to selectivity and overgrazing. [6].

The quality of the birds' habitat was described in terms of the structural characteristics of height and density of vegetation. Forms of disturbances such as clearing of vegetation, affected the habitat quality (height and density) directly for example, by reducing the vegetation cover. Vegetation height and density are important characteristics for breeding birds, especially during breeding time. Therefore, disturbance effects on vegetation density and height negatively affected diversity and richness of birds' species. (Figures 2 & 5) Majority of the birds recorded in both habitats were perching. This happened because most birds in the study area are attracted to some tree, herb and shrub species. This shows the need to conserve these tree, herb and shrub species.

The expectation of many birdwatchers are not always beneficial and the excessive zeal of some birdwatchers to see or photograph certain species may have harmful consequences. A review of 27 studies on the effects of wildlife observation and photography on birds reported negative effects on birds in 19 of the studies, even though most of these may be due to photography rather than birdwatching [32]. Unfortunately, there are few well-designed, long-term studies of bird disturbances by birdwatchers and other nature observers and the data are from fewer than 100, mostly temperate species, obtained mainly during the breeding period [33]. Well-designed, long-term studies are sorely needed, especially in the tropics where there has been almost no published bird disturbance research and still maintain. [33]. (Plate 6).

Impacts of disturbance are complex, with responses differing between species, between individuals of the same species, and even between different periods for the same individuals. Majority of bird studies indicated that most birds are more sensitive to disturbances during the breeding period. Human presence around birds' nests increased nest abandonment and eggs loss due to nest predators. [34]. Many birdwatchers play calls of secretive species to lure them out of their hiding places and, during the breeding period, this may stress birds, as well as leave nests exposed to predators. There have been no studies on the effects of tapes on birds and this should be a research priority of bird disturbance researchers. Even outside the breeding period, birdwatchers should minimize flushing of birds, since this has high physiological costs for many species and can be fatal to birds during times of food shortage.

Larger and more specialized species, birds of prey, birds in groups, and birds far from vegetation cover tend to be flushed more easily [33].

The foraging habitat of the identified birds were assessed to explore the variation in birds' composition among habitat types; according to [35], variation in vegetation structure affects the distribution of bird foraging guilds. Frugivorous/Insectivorous were the most dominant group in both habitats. This guild was mostly composed of species from the family Pycnonotidae such as Western bearded greenbul (*Criniger barbatus*) from the forest. According to [7], insectivores are often found to be most species rich and abundant in tropical forest, which support the findings of [36]. The availability of a variety of food sources for both adults and young and safe habitat for nesting and roosting in and around forest habitat are important for the occurrence and abundance of insectivorous species. On the one hand, insectivores in farmlands provide benefits to farms by mitigating the abundance of insect pests in farmland and settlement habitats, which enhances the conservation value of farms for birds and other wildlife [37].

The abundance and richness of fruiting plants is important and associated with the diversity of frugivorous bird species and foraging behaviors in certain habitat types [38], the capture rate of frugivores in forests is generally greater during periods when fruits are abundant, the presence of species belonging to the family Stunidae, Oriolidae, Pycnonotidae is a perfect indicator of forest regeneration in semi-degraded/disturbed habitat such farmlands and settlement. The tolerance of frugivores species to disturbed landscapes is important during initial forest succession and restoration in tropical regions [39]. According to [7], in order to increase bird biodiversity, existing green spaces must be conserved, fruit trees planted.

Nectarivores were least abundant in the disturbed area and the presence of more Nectarivore in the forest may be explained by the availability of flowering resources and the seasonality of flowering, (Figure 3). [7] emphasized that the structure and composition of bird community changes in space and time with the availability of food resources and variation tends to most visible among bird species that feed on patchy and temporary food resources, such as nectar and fruit. [31] found fewer species of Nectarivore in disturbed landscapes(farmland/settlement) as the intensity of land modification increased. [40] added that the abundance and diversity of Nectarivore are correlated with increase in nectar availability. [41] noted that Nectarivore are difficult to observe because of their small size and are likely underestimated relative to other guilds. Furthermore, according to [42], higher bird species was found in the forest than in the disturbed area.

The families Estrildidae and Ploceidae recorded a higher number of species in the disturbed landscape (Figure 4) probably because the conditions needed by their members were available in the study area. Example, Village Weaver (*Ploceus cucullatus*) belonging to Ploceidae is the most abundant species in the study area due to the abundance of their food (Seed-eating birds). The Common Bulbul (*Pycnonotus barbatus*) belonging to Pycnonotidae are also among the abundant species and are mostly found on farmlands due to the availability of food (Seeds) [43]; [7].

They were commonly observed on the ground and in grassy habitat were they would pick grains from plant sources such as maize and grasses. This shows that these 2 families are the most diverse in the study area (Figure 4). Most plants completed their reproductive processes between the early months of the year. Also, harvesting of crops on farmlands started in January and there was much left over foods on farmlands for birds to feed on. Granivores are considered as pests by local farmers in the area [44]. [45] concluded that fields left fallow after harvest support high densities of many species of granivorous birds, and they emphasized that variation in the abundance and availability of weeds affects the diversity of granivorous species. Furthermore, the presence of a high diversity of granivores in a habitat indicated habitat disturbances [44].

The species diversity index and evenness of bird species during the entire period revealed that the On-Reserve (forest habitat) had the highest species diversity of 3.98 (Figure 5) this is because of the availability of multiple and variety of alternative food sources for the birds. Most of the large area of the Kakum forest is inaccessible to people, contributing to favorable conditions for breeding, feeding and nesting sites. The Off-Reserve is exposed to the local people for cultivation and cutting of the vegetation, and this causes birds depending on these sites for feeding, nesting and breeding being affected in diversity. In natural habitats where the intervention of humans is less and minimum, the diversity as well as the evenness of species is higher than the fragmented ones where intensive farming is carried out [46]. Differences in feeding habits and habitats could also increase diversity, evenness and species

richness. The highest diversity observed in On-Reserve was more likely because of well sufficient vegetation cover than in the Off-Reserve (settlement and farmland) which has been affected by land use changes [47].

The highest species diversity indicates a complex community in which a high degree of species interaction is possible contrary to higher dominance observed in Off-Reserve (settlement and farmland), which implies that few species predominate the habitats. Though farmland showed less diversity, higher dominance was due to persistence of native and generalist species like a large number of Cattle egret (Bubulcus ibis), Common Bulbul (Pycnonotus barbatus), Village Weaver (Ploceus cucullatus). [23]; [25]. On the other hand, the higher evenness in the forest is supported by continuation of vegetation which reduces the impact of predation to adult birds, young and eggs. The result agreed with many research which conclude that forest is the main habitat which harbors large bird species diversity [27]; [48]; [49]; [50]. As vegetation changes along environmental gradients, certain bird species may appear, increase or decrease in number and disappear as the habitat changes [51].

The studied habitat types recorded 151 bird species which call attention for conservation. According to [26] and [52] the distribution patterns of bird species normally follow the spatial; structure of the environment and habitat requirement of the bird species. This correspond with this study whereby habitat specificity and generalization were observed. For example, Red-rumped thinkerbird (*Pogoniulus atroflavus*), Speckled thinkerbird (*Pogoniulus scolopaceus*), African pied hornbill (*Tockus fasciatus*), were recorded in both habitat type. On the contrary, African pied crow (*Corvus albus*), Sooty boubou (*Laniarius leucorhyncus*), Yellow bill kite (*Milvus migrans parasitus*), Woodland kingfisher (*Halcyon senegalensis*), Bronze manikin (*Spermestes cucullatus*), Bar-breasted firefinches (*Lagonosticta rufopicta*) were recorded in the disturbed area (settlement, farmlands).

Although human settlement areas have mixtures of built habitat and green patches, bird species have managed to exist and survive in this complex habitat. This is explained by the availability of ecological requirement for the species offered by a mixture of an environment with settlement and garden patches [24]. This highlights that while species may be similar between habitats, still there is a difference in requirement hence it is important to conserve a mosaic of natural habitats.

### 5 Conclusions

Bird species diversity was higher in the area with less human activities, i.e. forest than the farmland and settlement, the higher diversity suggests higher ecological stability compared to human disturbed habitat, yet settlement and farmland are imperative part of the ecosystem that harbor large numbers of birds compared to forest, the study provided information about the diversity and structure of bird communities in different habitat around Kakum National Park, and the result suggests that differences in resource availability between habitat such as breeding sites, nesting materials, cover, food and water restrict some species to certain habitat type while allowing others to be widely distributed, the study also concluded that any human activity that alters the habitat structure impact birds abundance, diversity and their distributions.

### 5.1 Recommendations

In order to improve bird diversity in human occupied environment gardening and tree planting should be encouraged. This will enhance bird species diversity such that human settlement and farmland will no longer be viewed as a lost habitat for wildlife, but rather a habitat that with proper management, has the potential to support diverse bird communities.

Since communities lack awareness that birds are important part of ecosystem as environmental health indicator, pollinators and pest controller, the department of Natural Resource, Land and Environment in the municipality has to provide conservation education to the communities so that the contribution of birds in the ecosystem can be realized.

Cooperation among different stakeholders i.e. ecologists, land surveyors, municipal council, social scientists, environmentalists, communities and bird watcher groups is required to ensure birds are conserved. A conservation group such as WD (Wildlife Division of Ghana) should initiate the cooperation.

It was observed during field visit that the communities do not know the biological resource and value that made Kakum National Park area popular. This suggests that research findings are not communicated back to the society. As result, societies have no knowledge on the importance of the area for this and coming generations.

Birdwatching activity should be minimized around nests and young, especially around nesting colonies. Since birds are highly sensitive to noise and the number of people [14], groups should be kept small, preferably under 10 people. Rigorous training, certification, and regulation of guides, especially in less-developed countries, by governments and by birdwatching companies, are integral to educating tourists and minimizing disturbance to birds [30].

Birds are less sensitive if they are visually shielded from observers [43], so birdwatchers should make use of inconspicuous clothing blinds, telescopes, vegetation and other ways to minimize being seen by birds (Larson 1995) to limiting disturbance. Minimizing bird disturbance and flushing will improve the quality of birdwatching and may increase bird abundance and species richness [33].

Further studies should be done to compare the population of bird species both in the dry season and the raining season, to determine the appropriate time for bird watching.

#### 5.2 Limitations

The bird numbers might have been altered or affected by the method used. By walking on a transect and point counting, certain birds might be recorded more than once.

Since the study was carried in the day time only, some of the birds in the study areas might be nocturnal and such birds were not recorded.

**Acknowledgements.** The authors are grateful to the Management of Kakum National Park, especially Ms. Ernestina Annie and Mr. Enock Amasa Ashie.

#### References

- 1. Gray, M. A, Baldauf, S. L, Mayhew, P.J & Hill, J. K (2007): The response of avian feeding guilds to tropical forest disturbance 21(1):133-141
- 2. Lack, D. 1933. Habitat selection in birds with special reference to the effects of afforestation on the Breckland avifauna. Jour. Animal Ecol., vol. 2, pp. 239-262.
- 3. Smith-Asante E. (2001). Independent Newspaper. Accra
- 4. Kellert, S. R. (1985). Birdwatching in American Society. Leisure Sciences, 7(3), 343-360.
- 5. Rajashekara, S & Venkatesha, M.G (2014). Insectivorous bird communities of diverse agro-ecosystems in the Bengaluru region, India. *Journal of Entomology and Zoology Studies* 2(5):142-155.
- 6. Harvey, C. and Gonzalez Villalobos, J. A. (2007). Agroforestry systems Conserve species –rich but modified assemblages of tropical birds and bats. *Biodiversity Conservation* 16: 2257 2292.
- Agyei-Ohemeng, J., Adu Bright Yeboah, Asamoa Francis (2019) Ecological status of birds in Sunyani using their foraging habits, Journal of Biodiversity and Environmental Sciences (JBES) ISSN: 2220-6663 (Print) 2222-3045 (Online) Vol. 14, No. 6, p. 62-69, <a href="http://www.innspub.net">http://www.innspub.net</a>
- 8. American Birding Association. (2010). About the ABA publications. Colorado Springs, CO: Author. Retrieved June 28, 2010, from <a href="http://www.aba.org/publications/">http://www.aba.org/publications/</a>
- 9. Eagles, P. F. J. (2010b). Personal interview: Ecotourism and bird-watching tourism. Waterloo, Department of Recreation and Leisure Studies, University of Waterloo.
- 10. Lichstein, J. W., T.R. Simons, and K. E. Franzreb. (2002). Landscape effects on breeding song-bird abundance in managed forests. *Ecological Applications* 12, 836–857.
- 11. Butler, J; & Fenton, G. D. (1987). Bird watchers of Point Pelee National Park, phase one: Bird watchers of Point Pelee National Park, Ontario: Their characteristics and activities, with special consideration to their social and resource impacts. *Alberta Naturalist*, 17(3), 135-146.
- 12. Eagles, P. F., McCool, S. F., & Haynes, C. D. (2002). Sustainable tourism in protected areas: Guidelines for planning and management. IUCN.
- 13. Cordell, H. K. and Herbert, N. G. (2002). The popularity of birding is still growing. Birding 34: 54-59.

- 14. Loiselle, B. A (1988). Bird abundance and seasonality in a Costa Rican lowland forest canopy. Condor. 90:761-772.
- 15. Pimm, S. L., G.J. Russell, J. L. Gittleman, & T. M. Brooks. (1995). The future of biodiversity. Science 269, 347–350 pp.
- 16. Moreau, R. E. 1934. A contribution to tropical African bird ecology. Jour. Animal Ecol., vol. 3, pp. 41-69.
- 17. Boateng, I (2009) GIS assessment of coastal vulnerability to climate change and coastal adaptation planning in Vietnam. Journal of coastal Conservation, Vol.1, issue 1, pp25-36.
- 18. Sandstrom, U.G; Angelstam, P. & Mikusinski, G. (2005). Ecological diversity of birds in relation to the structure of urban green space. *Landscape Urban Plan* 77:39–53.
- Chapin, F. S., Zavaleta, E. S., Eviner, V. T., Naylor, R.L., Vitousek, P. M., Reynolds, H. L., Hooper, D. U., Lavorel, S., Sala, O. E., Hobbie, S. E., Mack, M. C. and Díaz, S. (2000). Consequences of changing biodiversity. *Nature* 405: 234-242.
- Eggert, L., Eggert, J., & Woodruff, D. (2003). Estimating population sizes for elusive animals: the forest elephants of Kakum National Park, Ghana. *Molecular ecology*, 12(6), 1389-1402.
- 21. Bideberi, G (2013) Diversity, Distribution and Abundance of avifauna in respect to habitat types: a case study of kilakala and bigwa, morogoro, Tanzania. Sokoine *University of Agriculture, Morogoro Tanzania*.
- 22. Borrow, N and Demey, R. (2010). Birds of Ghana. Published by Christopher Helm, London
- 23. Chace, J. F., & Walsh, J. J. (2006). Urban effects on native avifauna: A review. Landscape Urban Plan 74:46–69.
- 24. Shochat, E; Lerman, S & Fernández-Juricic, E. (2010). Birds in Urban Ecosystems: Population Dynamics, Community Structure, Biodiversity, and Conservation. *Urban Ecosystem Ecology* 55:75-86.
- 25. Rodríguez-Estrella, R. (2007). Land use changes affect distributional patterns of desert birds in the Baja California peninsula, Mexico. *Diversity and Distribution* 13: 877–889.
- 26. Twerefou, D. K., Ababio, D. K. A., & Daniel, A. (2012). An economic valuation of the Kakum National Park: An individual travel cost approach. African Journal of Environmental Science and Technology, 6(4), 199-207.
- 27. Askins, R. A; Folsom-Okeefon, C. M & Hardly, M. C. (2012). Effect of vegetation, corridor width and Regional land use on Early Successional Birds on Powerline corridor. *Plos one* 7 (2): 1-10
- 28. **Shankar Raman, T. R. (2001)** Effect of Slash-and-Burn Shifting Cultivation on Rainforest Birds in Mizoram, North-east India. *Conservation Biology*, **15**; 685-698.
- 29. Howe, H. F. & Smallwood, J. (1982). Ecology of seed dispersal. Ann. Rev. Ecol. Syst.13: 201-228.
- 30. Johnson, M.D, Kellermann, J.L, Stercho, A.M (2010). Pest reduction services by birds in shade and sun coffee in Jamaica. *Animal Conservation* 13(2):140-147.
- 31. Alexander, B. B & Kwame, I. P (2009). Diversity and Distribution of birds in the owabi wildlife sanctuary and its catchment area: Impact of land use change. Kwame Nkrumah University of Science and Technology. Department of theoretical and applied biology.
- 32. Boyle, S.A. & Samson, F.B. (1985). Effects of nonconsumptive recreation on wildlife: a review. Wildlife Society Bulletin 13:110–116.
- 33. Grez, A. A., Moreno, P. & Elgueta, M. (2003). Coleopteros (insecta Coleoptera) epigeos associados al bosque maulino y plantaciores de pino aledanas. Rev. Chil Entomology 29: 9-18.
- 34. Isaacs, J. C. (2000). The limited potential of ecotourism to contribute to wildlife conservation. Wildlife Society Bulletin 28: 61–69.
- 35. Rana, S. V. S. (2005). Essentials of Ecology and Environmental Science 2<sup>nd</sup> Ed. Prentice Hall of India Private Ltd., New Delhi.
- 36. Sekercioglu, C. H (2002) Impacts of birdwatching on human and avian communities. Environmental Conservation 29 (3): 282–289, Center for Conservation Biology, Department of Biological Sciences, Stanford University, Stanford, CA 94305-5020, USA
- 37. Lee, P. & Rotenberry, J. T. (2005). Relationships between bird species in forested habitats of Eastern North America. Journal of Biogeography. 32: 1139–1150.
- 38. **Pearman**, **P. B.** (2002). The scale of community structure: habitat variation and avian guilds in tropical forest understory. *Ecological Monographs* 72: 19–39.
- 39. Corlett, R. T. (1998) Frugivory and seed dispersal by vertebrated in the oriental region. *Biological reviews of the Cambridge Philosophical Society* 73:413-448.
- 40. Cox, P. A. and Elmqvist, T. (2000). Pollinator extinction in the Pacific islands. *Conservation Biology*.14: 1237-1239.

- 41. Moorcroft, D; Whttingham, M. J; Bradbury, R. B & Wilson, J. D (2002). The selection of stubble fields by wintering granivorous birds reflects vegetation cover and food abundance. *Journal of Applied Ecology*. 39(3): 535-547.
- 42. Moegenburg, S. M & Levey, D. J (2003). Do frugivores respond to fruit harvest? An experimental study of short-term responses. *Ecology*. 84(10):2600-2612
- 43. Li, S, Zou, F, Zhang, Q & Sheldon, F. H (2013). Species richness and guild composition in rubber plantations compared to secondary forest on Hainan Island, China. Agroforestry Systems. 87(5):1117-1128.
- 44. Honey, M. (1999). Ecotourism and Sustainable Development: Who Owns Paradise? Washington DC, USA: Island Press.
- 45. Pennington, D. N & Blair, R. B. (2011). Habitat selection of breeding riparian birds in an urban environment: Untangling the relative importance of biophysical element and spatial scale. *Diversity and Distribution* 17:506 518.
- 46. Sekercioglu, C. H. (2002c). Impacts of birdwatching on human and avian communities. Environ. Conservation. 29: 282-289.
- 47. Giannecchini, J. (1993) Ecotourism: New partners, new relationships. Conservation Biology 7: 429-432.
- 48. Campbell, M & John, M. (2012). Habitat Fragmentation and Birds [faculty.ncwc.edu/mbrooks/pif/.../fragmentation fact sheet. Htm] site visited on 24<sup>th</sup> April 2012.
- 49. Azeria, E.T; Sanmartı'n, I; Stefan A; Carlson, A & Burgess, A. (2007). Biogeographic patterns of the East African coastal forest vertebrate fauna. Biodiversity Conservation 16 (4): 883-912.
- 50. Burgess, N.D; Doggart. N and Lovett, J. (2002). The Uluguru Mountains of Eastern Tanzania: the effect of forest loss on biodiversity. *Oryx* 36: 140-152.
- 51. MacArthur, R. H., MacArthur, and J. W. & Freer, J. (1962) On Bird Species Diversity: II. Prediction of Bird Census from Habitat Measurements. The American Naturalist, 96; 167-174. Macthur, R. H., and Macthur, J. W. (1961) On Bird
- 52. Buckley, H.L and. Freckleton R. P. (2010). Understanding the role of species dynamics in abundance–occupancy relationships. *Journal of Ecology* 98: 645–658.

Appendix

List of bird species, family names and the density of each family

		Scientific names	# density	of RERVE	species name	Scientific name	#	density
	Green Sunbird	Anthreptes rectirostris	3					
	Johanna sunbird	Cinnyris johannae	4		4		,	
	Buff-throathed sunbird	Chalcomitra adelberti	4		Spienala sumbira	Cinnyris coccimigastrus	٠, ١	
	Tinny sunbird	Cinnyris minullus	2		Glice helling a surbird	Cyanomitra verticalis	יח ני	
Nectariniidae	Superb sunbird	Cinnyris superbus	7 0.11	1 Nectariniidae	Olive-beilled sunbird	Cinnyris cnioropygius	ח ע	0.05
	Collered sunbird	Hedyipna collaris	9		Copper sunbird	Cinnyris cupreus	, م	
	Olive sunbird	Cyanomitra olivacea	1		Olive Sunbird	Cyanomitra olivacea	7 ,	
	Little green sunbird	Anthreptes seimundi	4		spiendia sunbira	Cinnyris coccinigastrus	-	
	Fraser's sunbird	Deleornis fraseri	9					
	Slender-billed greenbul	Andropadus gracilirostris	9					
	Little greenbul	Andropadus virens	e					
	Spotted greenbul	Ixonotus guttatus	4					
	Honeyguide greenbul	Baeopogon indicator	7					
	Common bulbul	Pycnonotus barbatus	6		9 - 1 - 1 - 1 - 1 - 1		,	
	Yellow whiskered greenbul	Andropadus latirostris	r.		Simple learlove	Cniorocicnia simplex	, د	į
Pycnonotidae	Red-tailed bristlebill	Bleda syndactylus	1 0.14	4 Pychonotidae	Common buibui	Pychonotus barbatus	77 ,	50.0
	Swamp palm bulbul	Thescelocichla leucopleura	2		Little greenbul	Andropadus virens	4	
	Cameroon sombre greenb	Andropadus curvirostris	1					
	Western bearded greenbul	Criniger barbatus	10					
	Golden greenbul	Calyptocichla serina	1					
	Western nigator	Nicator chloris	1					
Musophagidae	Yellow billed turaco	Tauraco macrorhynchus	3 0.01	1 Apodidae	Mottled spinetail	Telacanthura ussher	7	0.03
					Little swift	Apus attinis	10	
	Violet-backed hyliota	Hyliota violacea	7					
R	Rufous-crowned eremomela	Eremomela badiceps	9	Colinia	Great-reed warbler	Acrocephalus arundinaceus	1	0.01
Sylvindae	Green hylia	Hylia prasina	1		Green crombec	Sylvietta virens	m	
	Green crombec	Sylvietta virens	1					
Dicruridae	Velvet mantled drongo	Dicrurus modestus	3 0.01	1 Corvidae	African pied crow	Corvus albus	∞	0.02

Secretary   Blue-headed coucal     1	Family ON RESERVE	Species name	Scientific names	# der	density	Family OFF RERVE	Species name	Scientific name	#	density
African emerald cuckoo         Chrysococyx cupreus         2         0.02         Cuculidae         Senegal coucal           Black throathed coucal         Centropusi eucogaster         1         0.01         Accipitridae         Politrica hariter hawk           African hariter hawk         Polybonoides typus         1         0.03         African pagmy kingfisher           Yellow-storted barbet         Buccanodon duchalilui         2         0.03         Capitonidae         Yellow-chrede buzzer           Yellow-throathed tinkerbird         Pogoniulus solopaceus         1         0.03         Capitonidae         Yellow-tinmped thinkerbird           Yellow-throathed tinkerbird         Pogoniulus solopaceus         1         0.03         Capitonidae         Yellow-tinmped thinkerbird           Neck of the duck tinkerbird         Pogoniulus solopaceus         1         0.03         Capitonidae         Yellow-tinmped thinkerbird           Notica britland         Oymnobucco cakus         1         0.03         Capitonidae         Yellow-tinmped thinkerbird           Notica britland         Oymnobucco cakus         1         0.03         Capitonidae         Yellow-tinmped thinkerbird           Notica britland         Oymnobucco cakus         1         0.03         Capitonidae         Yellow-tinmped thinkerbird <tr< td=""><th></th><td>Yellow billed</td><td>Ceuthmochares aereus</td><td>ж</td><th></th><th></th><td>Blue-headed coucal</td><td>Centropus monachus</td><td>m</td><td></td></tr<>		Yellow billed	Ceuthmochares aereus	ж			Blue-headed coucal	Centropus monachus	m	
Black throathed courcil         Centropus leucogaster         1         0.01         Accipitidae         African hartre hawk           Congo serpent eagle         Dryotriorchis spectabilis         1         0.01         Accipitidae         Red-necked barizard           Yellow-spotted barbet         Buccanodon duchaillui         2         African hartre hawk         Speckled thinkerind           Yellow-spotted barbet         Trachylaemus purpuratus         1         0.03         Capitonila         Speckled thinkerbird           Yellow billed barbet         Trachylaemus purpuratus         1         0.03         Capitonila         Speckled thinkerbird           Yellow billed barbet         Trachylaemus purpuratus         1         0.03         Capitonila         Yellow purpuratus         1         0.03         Speckled thinkerbird         Yellow purpuratus         1         0.03         Speckled thinkerbird         Yellow purpuratus         1         0.03         Speckled thinkerbird         Yellow purpuratus         1         0.03         African ped thinkerbird         Yellow purpuratus         1         0.03         African ped thinkerbird         Yellow purpuratus         1         0.03         African ped thinkerbird         Yellow purpuratus         1         0.03         African purpuratus         1         0.03         African purpurat	Cuculidae	African emerald cuckoo	Chrysococcyx cupreus		.02	Cuculidae	Senegal coucal	Centropus senegalensis	ĸ	0.02
Congo serpent eagle         Dyydriorchis spectabilis         1         0.01         Accipitridae         African harrier hawk           Yellow-spotted barbet         Buccanodon duchaillui         2         African pigmy kingfisher           Yellow-spotted barbet         Pogoniulus subsulphureus         1         0.03         Capitonidae         Yellow-rumped thinkerbird           Yellow-spotted thinkerbird         Pogoniulus subsulphureus         1         0.03         Capitonidae         Yellow-rumped thinkerbird           Yellow-throathed tinkerbird         Pogoniulus subcorjavus         1         0.03         Capitonidae         Yellow-rumped thinkerbird           Naked-faced barbet         Pogoniulus subcorjavus         1         0.03         Capitonidae         Yellow-rumped thinkerbird           Naked-faced barbet         Copuseus         1         0.03         Capitonidae         Yellow-rumped thinkerbird           Naked-faced barbet         Goponidus sociopecus         1         0.03         Capitonidae         Yellow-rumped thinkerbird           Naked-faced barbet         African pied hornbill         Trockus hartalabin         1         0.03         Dicestage vasee           Naked-faced malimbe         Malimbus rubricollis         2         Plocedidae         African pied hornbill           Red-headed malimbe		Black throathed coucal	Centropus leucogaster	1			Didric cuckoo	Chrysococcyx caprius	2	
African byten trained by the control of the control		Congo serbent eagle	Opvotriorchis spectabilis	-			African harrier hawk	Polyboroides typus	3	
Yellow-spotted barbet         Buccanodon duchallulu         2         Speckled thinkbird           Yellow-throathed tinkerbird         Pogoniulus subsulphureus         1         0.03         Capitonida         Yellow-rumped thinkerbird           Yellow-blied barbet         Progoniulus sorlogaceus         1         0.03         Capitonida         Yellow-rumped thinkerbird           Naked-faced barbet         Progoniulus scolopacus         1         0.03         African pled hormbill         Trockus fasciatus         1         0.03         African pled thinkerbird           African pled hormbill         Trockus fasciatus         1         0.03         Bucerotidae         Yellow-rumped thinkerbird           White crested hormbill         Trockus fasciatus         1         0.03         Bucerotidae         African pled hormbill           Black-dwarf hormbill         Trockus fasciatus         1         0.03         Ploceidae         Black-winged bishop           White crested hormbill         Crested malimbe         Malimbus netricular         2         Viellow         Viellow           Reck-handed malimbe         Malimbus netricular         2         Ploceidae         Black-winged bishop           Yellow mantled weaver         Dendropticos gabonensis         1         0.02         Ploceidae         Black-winged bishop <th>Accipitridae</th> <td>African harrier hawk</td> <td>Polyboroides typus</td> <td></td> <th>10:</th> <th>Accipitridae</th> <td>Red-necked buzzard African pygmy kingfisher</td> <td>Buteo auguralis Cevx nictus</td> <td></td> <td>0.01</td>	Accipitridae	African harrier hawk	Polyboroides typus		10:	Accipitridae	Red-necked buzzard African pygmy kingfisher	Buteo auguralis Cevx nictus		0.01
Yellow-throathed tinkerbird         Pogoniulus subsulphureus         2         Speckled thinkerbird         Speckled thinkerbird         Pogoniulus stroffavus         1         0.03         Capitonidae         Yellow-rumped thinkerbird         Speckled thinkerbird         Yellow-rumped thi		Yellow-spotted barbet	Buccanodon duchaillui	2					ı	
Red-rumped thinkerbird Pogoniulus atroflavus 1 0.03 Specked thinkerbird Pogoniulus scolopacus 1 1 0.03 Red-rumped thinkerbird Pogoniulus scolopacus 1 0.03 Red-rumped thinkerbird African pled hornbill Tropkus fasciatus 1 0.03 Red-readed hornbill Tropkus artata 1 1 0.03 Red-readed hornbill Tropkus hardlaubi 1 1 0.02 Ploceidae Black-winged by Ploceidae Malimbus nitens 1 1 0.02 Viellow manted weaver Ploceus tricolor 2 2 0.02 Pictidae Black-winged by Ploceidae Malimbus malimbus 1 0.02 Pictidae Black-winged by Ploceidae Malimbus malimbus 1 0.02 Pictidae Black-winged by Ploceidae Malimbus malimbus 1 0.02 Pictidae Black-winged oriole Oriolus nigripennis 1 0.03 Remizidae Place Campethera maculosa 1 0.03 Remizidae Place Campothere supercifiaris 1 0.03 Remizidae Place Campothere supercifiaris 1 0.03 Remizidae Malimbus malimbus place Place Campothere supercifiaris 1 0.03 Remizidae Red-faced camaroptera Poicephalus gullemi 2 0.03 Remizidae Red-faced camaroptera Poicephalus gullemi 2 0.03 Remizidae Red-faced camaroptera Poicephalus gullemi 2 0.03 Remizidae Malimbus malimbus Place Apalis nigriceps 1 0.03 Passeridae Northern-grey headed sparrow Copper-tailed glossy starling Lamprotornis cuproceauda 4 0.03 Alcedinidae African pygny kingfisher Chestructaeped flycatcher Erythrocerus mccallii 4 0.03 Rober-laided protect Prohocerus mccallii 6 0.03 Rober-laided camaroptera Prohocerus mccallii 6 0.03 Rober-laided protect Prot		Yellow-throathed tinkerbird	Pogoniulus subsulphureus	2					,	
Yellow billed barbet         Trachyjaemus purpuratus         1         Uusa Speckled thinkerbird         Trachyjaemus purpuratus         1         Uusa Speckled thinkerbird         Pogoniulus scolopaceus         1         Ousa Speckled thinkerbird         Pogoniulus scolopaceus         1         Ousa Speckled thinkerbird         African plead hornbill         Productus         4         African plead hornbill         Productus         1         0.03         Bucerotidae         African plead hornbill         Productus         African plead hornbill         Productus         African plead hornbill         Productus         African plead hornbill         Productus         African plead hornbill         Afri		Red-rumped thinkerbird	Pogoniulus atroflavus	1	8		Speckled thinkbird	Pogoniulus scolopaceus		
Speckled thinkerbird         Pogoniulus scolopaceus         1         Red-funded thinkerbird           African pied hornbill         Tockus fasciatus         7         Bucerotidae         African-grey hornbill           White crested hornbill         Tockus fasciatus         1         0.03         Bucerotidae         African-grey hornbill           Black-dwarf hornbill         Tockus fartlaubi         1         0.03         Piloceidae         African-grey hornbill           Red-headed malimbe         Malimbus rubricollis         2         0.02         Village weaver           Blue-billed malimbe         Malimbus mitens         1         0.02         Vieillot's black weaver           Kel-headed malimbe         Malimbus mitens         1         0.02         Vieillot's black weaver           Kel-headed malimbe         Malimbus malimbus         1         0.02         Vieillot's black weaver           Filter-bellied woodpecker         Dendropicos gabonensis         5         Picidae         Black-necked weaver           Gabon woodpecker         Dendropicos gabonensis         1         0.01         Niduidae         Pin-tailed whydah           Black-headed oriole         Oriolus nigripennis         1         0.01         Remizidae         Pin-tailed whydah           Red-fronted parrot <t< td=""><th>Capitonidae</th><td>Yellow billed barbet</td><td>Trachylaemus purpuratus</td><td>1.0</td><th> </th><th>Capitonidae</th><td>Yellow-rumped thinkerbird</td><td>Pogoniulus bilineatus</td><td>7 (</td><td>0.01</td></t<>	Capitonidae	Yellow billed barbet	Trachylaemus purpuratus	1.0	 	Capitonidae	Yellow-rumped thinkerbird	Pogoniulus bilineatus	7 (	0.01
African bled barbet         Gymnobucco calvus         4         African pled hornbill         African-grey hornbill           White crested hornbill         Tockus fasciatus         7         African pled hornbill         African-grey hornbill           Black-casqued hornbill         Tockus hartlaubi         1         0.03         Plocet         African pled hornbill           Black-dwarf hornbill         Tockus hartlaubi         1         0.02         Nillage weaver         Village weaver           Red-headed malimbe         Malimbus nitens         1         0.02         Plocetidae         Black-winged bishop           Yellow mantled weaver         Malimbus nitens         1         0.02         Plocetidae         Black-winged bishop           Yellow mantled weaver         Malimbus nitens         1         0.02         Plocetidae         Black-winged bishop           Yellow mantled weaver         Dendropicos gabonensis         5         Alidilot's black waver         Intitle green woodpecker         Dendropicos gabonensis         1         0.03         Niduidae         Buff-spotted woodpecker           Gabon woodpecker         Dendropicos gabonensis         1         0.01         Niduidae         Piritale woodpecker         Dendropicos gabonensis         1         0.03         Niduidae         Piritale woodpecker		Speckled thinkerbird	Pogoniulus scolopaceus	1			kea-rumpea tninkerbira	Pogoniulus atronavus	7	
African pied hornbill         Tockus fasciatus         7         Bucerotidae         African-grey hornbill           White crested hornbill         Tockus harflaubi         1         0.03         Bucerotidae         African-grey hornbill           Black-chaed de malimbe         Malimbus nitens         1         0.02         Ploceidae         Village weaver           Red-headed malimbe         Malimbus nitens         1         0.02         Viellor's black weaver           Vellow mantled weaver         Ploceus tricolor         2         0.02         Viellor's black weaver           Crested malimbe         Malimbus nitens         1         0.02         Ploceidae         Black-winged bishop           Yellow mantled weaver         Dendropicos gabonensis         5         2         Apalinot's black weaver           Crested malimbe         Malimbus malimbus         1         0.02         Picidae         Buff-recked weaver           Fire-bellied woodpecker         Campropicos gabonensis         1         0.02         Picidae         Buff-recked weaver           Gabon woodpecker         Dendropicos gabonensis         1         0.03         Viduidae         Piridae         Piridae           Black-capped apalis         Apalis nigriceps         1         0.01         Remizidae         A		Naked-faced barbet	Gymnobucco calvus	4						
White crested hornbill         Tropicranus albocristatus         1         0.03         Bucerotidae         African-grey hornbill           Black-chwarf hornbill         Ceratogymna atrata         1         0.02         Plocetidae         African pied hornbill           Red-headed malimbe         Malimbus rubricollis         2         2         Niellidae         Willage weaver           Blue-billed malimbe         Malimbus malimbus         1         0.02         Village weaver         Village weaver           Crested malimbe         Malimbus malimbus         1         0.02         Plocetidae         Black-minged bishop           Yellow mantled weaver         Ploceus tricolor         2         2         Apalimbus malimbus         1         0.02         Niellidae         Black-minged bishop           Yellow mantled weaver         Dendropicos gabonensis         1         0.02         Picidae         Buff-spotted weaver           Gabon woodpecker         Campropicos gabonensis         1         0.01         Red-fronted weaver         Anticopicos gabonensis         1         0.01         Remitted weaver           Black-headed oriole         Oriolus nigripennis         2         0.01         Remitted weaver         Introduced weaver           Red-fronted parot         Poicephalus guilemi         2		African pied hornbill	Tockus fasciatus	7						
Black-casqued hornbill         Ceratogymna atrata         1         Duceublide         African pied hornbill           Black-dwarf hornbill         Tockus hartlaubi         1         0.02         Ploceidae         African pied hornbill           Red-headed malimbe         Malimbus rubricollis         2         0.02         Ploceidae         Black-winged bishop           Yellow mantled weaver         Ploceus tricolor         2         0.02         Yielliot's black weaver           Fire-bellied woodpecker         Dendropicos gabonensis         1         0.02         Picidae         Black-necked weaver           Fire-bellied woodpecker         Campethera maculosa         1         0.02         Picidae         Buff-spotted woodpecker           Gabon woodpecker         Dendropicos gabonensis         1         0.02         Picidae         Buff-spotted woodpecker           Gabon woodpecker         Dendropicos gabonensis         1         0.01         Niduidae         Pinf-spotted woodpecker           Gabon woodpecker         Dendropicos gabonensis         1         0.01         Red-fromed campotted woodpecker           Gabon woodpecker         Doriolus pigripennis         1         0.01         Remizidae         Pin-tailed whydah           Black-headed oriole         Oriolus pigripennis         1	0 P: 100	White crested hornbill	Tropicranus albocristatus	1 0.	.03	10000	African-grey hornbill	Tockus nasutus	4	5
Black-dwarf hornbillTockus hartlaubi1OuodePloceidaeVillage weaverBlue-billed malimbeMalimbus nitens10.02PloceidaeBlack-winged bishopYellow mantled weaverPloceus tricolor2PloceidaeBlack-winged bishopYellow mantled weaverPoloceus tricolor10.02PicidaeBlack-necked weaverFire-bellied woodpeckerDendropicos gabonensis10.02PicidaeBuff-spotted woodpeckerGabon woodpeckerCampethera maculosa10.02PicidaeBuff-spotted woodpeckerGabon woodpeckerDendropicos gabonensis10.02PicidaeBuff-spotted woodpeckerGabon woodpeckerDendropicos gabonensis10.02PicidaeBuff-spotted woodpeckerGabon woodpeckerDendropicos gabonensis10.03NiduidaePin-tailed whydahBlack-headed orioleOriolus prachyrhynchus10.01RemizidaeTit-hyliaRed-fronted parrotPoicephalus guilelmi20.01RemizidaeRed-faced cisticolaYellow-browned camaroptereCamaroptere superciliaris10.03AlcedinidaeNorthern-grey headed sparrowCopper-tailed glossy starlingLamprotornis cupreocauda40.01AlcedinidaeAfrican pygmy kingfisherChestrut-capped flycatcherErythrocerus mitens10.01MonarchidaeDusky-blue flycatcherGheaded crested flycatcherTrochocercus nitens10.01MonarchidaeDusky-blue flyc	paceroridae	Black-casqued hornbill	Ceratogymna atrata	1		pacerouade	African pied hornbill	Tockus fasciatus	1	0.01
Red-headed malimbeMalimbus rubricollis2OcceidaeVillage weaverBlue-billed malimbeMalimbus nitens10.02PloceidaeBlack-winged bishopYellow mantled weaverPloceus tricolor20.02Piciallot's black weaverCrested malimbeMalimbus malimbus10.02PicidaeBlack-necked weaverFire-bellied woodpeckerCampethera maculosa10.02PicidaeBuff-spotted woodpeckerGabon woodpeckerCampethera maculosa10.02PicidaeBuff-spotted woodpeckerGabon woodpeckerDendropicos gabonensis10.03PicidaeBuff-spotted woodpeckerGlabon woodpeckerDendropicos gabonensis10.03PicidaeBuff-spotted woodpeckerGlabon woodpeckerOriolus prachyrhynchus10.03RemizidaePin-tailed whydahBlack-headed orioleOriolus brachyrhynchus20.01RemizidaeTri-hyliaRed-fronted parrotEnrytomus gularis10.03PasseridaeNorthern-grey headed sparrowCopper-tailed glossy starlingLamprotornis cupreocauda40.03AlteclinidaeMinarchilaeMoratchilaeChestnut-capped flycatcherErythrocerus mccallii40.03AlcelinidaeMoratchilaeDusky-blue flycatcher		Black-dwarf hornbill	Tockus hartlaubi	1						
Blue-billed malimbeMalimbus nitens10.02PloceidaeBlack-winged bishop Yellow mantled weaverPloceus tricolor20.02PricidaeBlack-necked weaver Crested malimbeMalimbus malimbus10.02PicidaeBlack-necked weaver Fire-bellied woodpeckerCampethera maculosa10.02PicidaeBuff-spotted woodpecker Gabon woodpeckerCampethera maculosa10.02PicidaeBuff-spotted woodpecker Black-winged orioleOriolus nigripennis10.01RemizidaePin-tailed whydah Black-winged orioleOriolus brachyrhynchus10.01RemizidaePin-tailed whydah Black-readed orioleOriolus brachyrhynchus10.01RemizidaeTit-thylia Red-fronted parrotPoicephalus guilelmi20.01RemizidaeTit-thylia Yellow-browned camaroptereCamaroptere superciliaris10.01PasseridaeMorthern-grey headed sparrow Sharpe's apalisApalis sharpii20.01PasseridaeAfrican pygmy kingfisher Copper-tailed glossy starlingLamprotornis cupreocauda40.01AlcedinidaeAfrican pygmy kingfisher Chestrut-capped flycatcherTrochocercus nitens1MonarchidaePusky-blue flycatcher		Red-headed malimbe	Malimbus rubricollis	7			Village weaver	Ploceus cucullatus	14	
Yellow mantled weaverPloceus tricolor20.02Vieillot's black weaverCrested malimbeMalimbus malimbus10.02PicidaeBlack-necked weaverFire-bellied woodpeckerCampethera maculosa10.02PicidaeBuff-spotted woodpeckerGabon woodpeckerCampethera maculosa10.02PicidaeBuff-spotted woodpeckerGabon woodpeckerCampethera maculosa10.01NiduidaePin-tailed whydahBlack-winged orioleOriolus brachyrthynchus10.01RemizidaePin-tailed whydahBlack-headed orioleOriolus brachyrthynchus10.01RemizidaeTit-hyliaRed-fronted parrotPoicephalus gulielmi20.01RemizidaeTit-hyliaYellow-browned camaroptereCamaroptere superciliaris10.01CisticolidaeRed-faced cisticolaYellow-browned camaroptereEurytomus gularis10.00PasseridaeNorthern-grey headed sparrowCopper-tailed glossy starlingLamprotornis cupreocauda40.01AlcedinidaeAfrican pygmy kingfisherChestnut-capped flycatcherFrythrocerus mccallii40.01MonarchidaeDusky-blue flycatcher	7:00	Blue-billed malimbe	Malimbus nitens	1	5	Ploceidae	Black-winged bishop	<b>Euplectes hordeacceus</b>	1	0.07
Crested malimbeMalimbus malimbus1Black-necked weaverFire-bellied woodpeckerDendropicos gabonensis5PicidaeBuff-spotted woodpeckerLittle green woodpeckerCampethera maculosa10.02PicidaeBuff-spotted woodpeckerGabon woodpeckerDendropicos gabonensis10.01NiduidaeBuff-spotted woodpeckerBlack-winged orioleOriolus nigripennis10.01RemizidaePin-tailed whydahBlack-headed orioleOriolus brachyrhynchus20.01RemizidaePin-tailed whydahBlack-capped apalisApalis nigriceps10.01Grey-backed camaropteraYellow-browned camaroptereCamaroptere superciliaris20.01GisticolidaeWhistling cisticolaYellow-browned camaroptereEurytomus gularis20.01GisticolidaeWhistling cisticolaSharpe's apalisLamprotornis cupreocauda40.01AlcedinidaeAfrican pygmy kingfisherCopper-tailed glossy starlingLamprotornis cupreocauda40.01AlcedinidaeAfrican pygmy kingfisherChestnut-capped flycatcherFrythrocerus mitens10.01AlcedinidaeDoky-bellied paradise flycatcherBlue-headed crested flycatcherTrochocercus nitens10.01MonarchidaeDoky-bellied paradise flycatcher	rioceidae	Yellow mantled weaver	Ploceus tricolor		7		Vieillot's black weaver	Ploceus nigerrimus	9	
Fire-bellied woodpeckerDendropicos gabonensis5Little green woodpeckerCampethera maculosa10.02PicidaeBuff-spotted woodpeckerGabon woodpeckerDendropicos gabonensis10.01PicidaeBuff-spotted woodpeckerBlack-winged orioleOriolus brachyrhynchus10.01RemizidaePin-tailed whydahBlack-headed orioleOriolus brachyrhynchus20.01RemizidaeTit-hyliaBlack-capped apalisApalis nigriceps10.01RemizidaeTit-hyliaYellow-browned camaroptereCamaroptere superciliaris10.01Red-faced cisticolaSharpe's apalisApalis sharpii2Apalis sharpiiApalis sharpiiBlue-throathed rollerEurytomus gularis10.00PasseridaeAfrican pygmy kingfisherCopper-tailed glossy starlingLamprotornis cupreocauda40.01AlcedinidaeAfrican pygmy kingfisherChestnut-capped flycatcherFrythrocerus mccallii40.01MonarchidaeDusky-blue flycatcher		Crested malimbe	Malimbus malimbus	1			Black-necked weaver	Ploceus nigricollis	က	
Little green woodpeckerCampethera maculosa10.02PicidaeBuff-spotted woodpeckerGabon woodpeckerDendropicos gabonensis10.01ViduidaePin-tailed whydahBlack-headed orioleOriolus brachyrhynchus10.01RemizidaePin-tailed whydahRed-fronted parrotPoicephalus gulielmi20.01RemizidaeTit-hyliaBlack-capped apalisApalis nigriceps10.01RemizidaeGrey-backed camaropteraYellow-browned camaroptereCamaroptere superciliaris10.01CisticolidaeRed-faced cisticolaSharpe's apalisApalis sharpii2Mhistling cisticolaBlue-throathed rollerEurytomus gularis10.00PasseridaeAfrican pygmy kingfisherCopper-tailed glossy starlingLamprotornis cupreocauda40.01AlcedinidaeAfrican pygmy kingfisherChestrut-capped flycatcherErythrocerus mccallii40.01MonarchidaeDusky-blue flycatcher		Fire-bellied woodpecker	Dendropicos gabonensis	2						
Gabon woodpeckerDendropicos gabonensis10.01ViduidaePin-tailed whydahBlack-winged orioleOriolus brachyrhynchus10.01RemizidaePin-tailed whydahRed-fronted parrotPoicephalus gulielmi20.01RemizidaeTit-hyliaBlack-capped apalisApalis nigriceps10.01RemizidaeGrey-backed camaropteraYellow-browned camaroptereCamaroptere superciliaris10.01CisticolidaeRed-faced cisticolaSharpe's apalisApalis sharpii2Mhistling cisticolaSharpe's apalisLamprotornis cupreocauda40.01AlcedinidaeAfrican pygmy kingfisherCopper-tailed glossy starlingLamprotornis cupreocauda40.01AlcedinidaeAfrican pygmy kingfisherChestrut-capped flycatcherTrochocercus nitens1MonarchidaeRed-bellied paradise flycatcherBlue-headed crested flycatcherTrochocercus nitens1MonarchidaeDusky-blue flycatcher	Picidae	Little green woodpecker	Campethera maculosa	1 0.	.02	Picidae	Buff-spotted woodpecker	Campethera nivosa	1	0.00
Black-winged oriole Black-headed orioleOriolus brachyrhynchus Oriolus brachyrhynchus10.01RemizidaePin-tailed whydahRed-fronted parrotPoicephalus gulielmi20.01RemizidaeTit-hyliaBlack-capped apalisApalis nigriceps10.01CisticolidaeTawny-flanked priniaYellow-browned camaroptere Sharpe's apalisCamaroptere superciliaris10.01CisticolidaeRed-faced cisticolaSharpe's apalisApalis sharpii2Nhistling cisticolaBlue-throathed rollerEurytomus gularis10.00PasseridaeNorthern-grey headed sparrowCopper-tailed glossy starlingLamprotornis cupreocauda40.01AlcedinidaeAfrican pygmy kingfisherChestrut-capped flycatcherErythrocerus mccallii40.01MonarchidaeRed-bellied paradise flycatcherBlue-headed crested flycatcherTrochocercus nitens1MonarchidaeDusky-blue flycatcher		Gabon woodpecker	Dendropicos gabonensis	1						
Black-headed oriole         Oriolus brachyrhynchus         1         O.01         Remizidae         Tit-hylia           Red-fronted parrot         Poicephalus gulielmi         2         0.01         Remizidae         Tit-hylia           Black-capped apalis         Apalis nigriceps         1         0.01         Cisticolidae         Tawny-flanked prinia           Yellow-browned camaroptere         Camaroptere superciliaris         1         0.01         Cisticolidae         Red-faced cisticola           Sharpe's apalis         Apalis sharpii         2         0.00         Passeridae         Northern-grey headed sparrow           Copper-tailed glossy starling         Lamprotornis cupreocauda         4         0.01         Alcedinidae         African pygmy kingfisher           Chestrut-capped flycatcher         Erythrocerus mccallii         4         0.01         Monarchidae         Dusky-blue flycatcher	<u> </u>	Black-winged oriole	Oriolus nigripennis		5	מיקייוקיא	אנימייליי הסויני+ מים	מיווסטכמי בוולו/	'n	5
Red-fronted parrotPoicephalus gulielmi20.01RemizidaeTit-hyliaBlack-capped apalisApalis nigriceps10.01CisticolidaeTawny-flanked priniaYellow-browned camaroptereCamaroptere superciliaris10.01CisticolidaeRed-faced cisticolaSharpe's apalisApalis sharpii2Mhistling cisticolaBlue-throathed rollerEurytomus gularis10.00PasseridaeNorthern-grey headed sparrowCopper-tailed glossy starlingLamprotornis cupreocauda40.01AlcedinidaeAfrican pygmy kingfisherChestrut-capped flycatcherErythrocerus mccallii40.01MonarchidaeRed-bellied paradise flycatcherBlue-headed crested flycatcherTrochocercus nitens1MonarchidaeDusky-blue flycatcher	Oliolidae	Black-headed oriole	Oriolus brachyrhynchus		10.	Viduidae	rii-taileu wiiyuari	Vidua IIIaci Dula	n	0.01
Black-capped apalis       Apalis nigriceps       1       0.01       Cisticolidae       Caranvy-flanked prinia         Yellow-browned camaroptere       Camaroptere superciliaris       1       0.01       Cisticolidae       Red-faced cisticola         Sharpe's apalis       Apalis sharpii       2       Mhistling cisticola       Whistling cisticola         Blue-throathed roller       Eurythonus gularis       1       0.00       Passeridae       Northern-grey headed sparrow         Copper-tailed glossy starling       Lamprotornis cupreocauda       4       0.01       Alcedinidae       African pygmy kingfisher         Chestnut-capped flycatcher       Erythrocerus mccallii       4       0.01       Monarchidae       Red-bellied paradise flycatcher         Blue-headed crested flycatcher       Trochocercus nitens       1       Monarchidae       Dusky-blue flycatcher	Psittacidae	Red-fronted parrot	Poicephalus gulielmi		.01	Remizidae	Tit-hylia	Pholidornis rushiae	4	0.01
Yellow-browned camaroptere       Camaroptere superciliaris       1       0.01       Cisticolidae         Sharpe's apalis       Apalis sharpii       2       Cisticolidae         Blue-throathed roller       Eurytomus gularis       1       0.00       Passeridae         Copper-tailed glossy starling       Lamprotornis cupreocauda       4       0.01       Alcedinidae         Chestnut-capped flycatcher       Erythrocerus mccallii       4       0.01       Monarchidae         Blue-headed crested flycatcher       Trochocercus nitens       1       Monarchidae		Black-capped apalis	Apalis nigriceps				Grey-backed camaroptera	Camaroptera brachyura	4 (	
Sharpe's apalis Apalis sharpii 2  Blue-throathed roller Eurytomus gularis 1 0.00 Passeridae  Copper-tailed glossy starling Lamprotornis cupreocauda 4 0.01 Alcedinidae  Chestnut-capped flycatcher Erythrocerus mccallii 4 0.01 Monarchidae  Blue-headed crested flycatcher Trochocercus nitens 1	Cisticolidae	Yellow-browned camaroptere	Camaroptere superciliaris		.01	Cisticolidae	l awny-flanked prinia	Prinia subtiava	'n	0.03
Blue-throathed roller Eurytomus gularis 1 0.00 Passeridae Copper-tailed glossy starling Lamprotornis cupreocauda 4 0.01 Alcedinidae Chestnut-capped flycatcher Erythrocerus mccallii 4 0.01 Monarchidae Blue-headed crested flycatcher Trochocercus nitens 1		Sharpe's apalis	Apalis sharpii				Red-faced cisticola	Cisticola erythrops	Η (	
Blue-throathed roller Eurytomus gularis 1 0.00 Passeridae  Copper-tailed glossy starling Lamprotornis cupreocauda 4 0.01 Alcedinidae  Chestnut-capped flycatcher Erythrocerus mccallii 4 0.01  Blue-headed crested flycatcher Trochocercus nitens 1							wnistiing cisticola	CISTICOIA IATERAIIS	7	
Copper-tailed glossy starling Lamprotornis cupreocauda 4 0.01 Alcedinidae  Chestnut-capped flycatcher Erythrocerus mccallii 4 0.01 Monarchidae  Blue-headed crested flycatcher Trochocercus nitens 1	Coraciidae	Blue-throathed roller	Eurytomus gularis		8	Passeridae	Northern-grey headed sparrow	Passer griseus	2	0.01
Chestnut-capped flycatcher Erythrocerus mccallii <b>4 0.01</b> Blue-headed crested flycatcher Trochocercus nitens <b>1</b> Monarchidae	Sturnidae	Copper-tailed glossy starling	Lamprotornis cupreocauda		.01	Alcedinidae	African pygmy kingfisher	Ceyx pictus	1	0.00
Blue-headed crested flycatcher Trochocercus nitens 1	Monarchidae	Chestnut-capped flycatcher	Erythrocerus mccallii		.01	Monarchidae	Red-bellied paradise flycatcher	Terpsiphone viridis	m	0
	Molaricada	Blue-headed crested flycatcher	Trochocercus nitens	1		MOII ai Cilidae	Dusky-blue flycatcher	Muscicapa comitata	2	10:0

Family ON RESERVE	Species name	Scientific names	#	density	Family OFF RERVE	Species name	Scientific name	#	density
Estrildidae	White-breasthed negrofinches Chestnut-breasted negrofinch Grey-headed negrofinch	Nigrita fusconotus Nigrita bicolor Nigrita canicapillus	1 5 1	0.01	Estrildidae	Bronze mannikin Black and white mannikins Western bluebill Orange-cheecked waxbill Blue-billied firefinch Bar-breasteed firefinch	Spermestes cucullatus Spermestes bicolor Spermophaga haematina Estrilda troglodytes Lagonosticta rubricata Lagonosticta rufopicta	2 2 2	0.07
Campephagidae	Blue cuckooshrike	Coracina azurea	2	0.01	Falconidae	African hobby	Falco cuvierii	1	0.00
Turdidae	White-tailed alethe Finsch's flycatcher thrush	Alethe diademata Stizorhina finchi	1	0.01	Laniidae	Common fiscal	Lanius collaris	1	0.00
Malaconotidae	Sabine's puffback	Dryoscopus gambensis	1	0.00	Malaconotidae	Brown-crowned tchagra White-spotted flufftail	Tchagra australis Sarothrura pulchra	3	0.01
Psalidoprocne	Little swift Preuss's cliff swallow	Apus affinis Petrochelidon preussi	4 8	0.03	Psalidoprocne	Lesser-striped swallow Ethiopian swallow Mosque swallow Fanti saw-wing	Cercropis abyssinica Hirundo aethiopica Cercropis senegalensis Psalidoprocne obscura	10 6 2 2	90.0
Indicatoridae	Wilcocks's honeyguide	Indicator wilcocksi	1	0.00	Zosteropidae	Yellow white-eye	Zosterops senegalensis	4	0.01
					Hirundinidae	Lesser-striped swallow	Cercropis abyssinica	2	0.01
					Platysteiridae	Common wattle-eye Black and white flycatcher	Platysteira cyanea Megabyas flammulatus	п п	0.01
					Rallidae	White-spotted flufftail	Sarothrura pulchra	2	0.01
					Phasianidae	Double-squrred francolin	Francolinus bicalcaratus	2	0.01
					Glareolidae	Western grey pratincole	Glareola cinerea	1	0.00

## Plates: Anthropogenic activities encounterd during the survey



Plate 1. Picture of burnt vegetation



Plate 2. Picture of cleared vegetation



Plate 3. Cultivation along the edges of the disturbed area (corn and cassava).



 $\bf Plate~4.$  Settlement in the Disturbed area



 $\bf Plate~\bf 5.~Plantation~(Rubber~and~Cocoa)$ 



Plate 6. Group of bird watchers